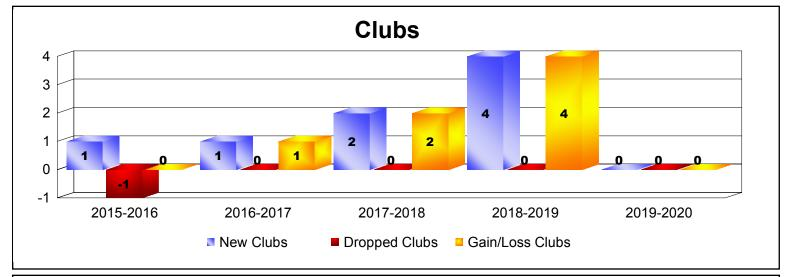
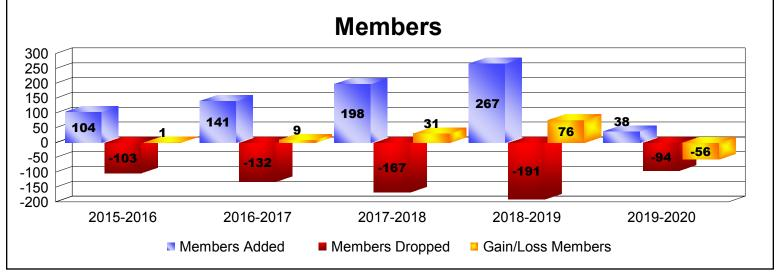
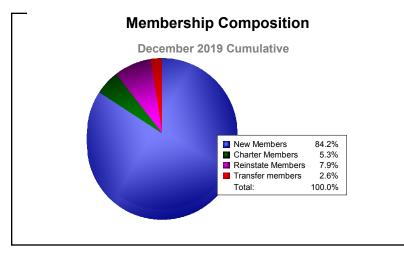
District J 3

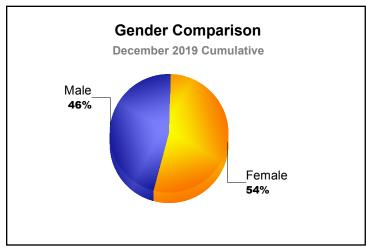
As of December 2019 Cumulative

Year	New Clubs	Dropped Clubs	Gain/ Loss Clubs	New Members	Charter Members	Reinstate Members	Transfer Members	Total Member Added	Total Members Dropped	Gain/ Loss Members
2015-2016	1	-1	0	72	24	1	7	104	-103	1
2016-2017	1	0	1	109	23	6	3	141	-132	9
2017-2018	2	0	2	134	46	5	13	198	-167	31
2018-2019	4	0	4	144	113	1	9	267	-191	76
2019-2020	0	0	0	32	2	3	1	38	-94	-56
Average	2	0	1	98	42	3	7	150	-137	12









MBR0065 Page 1 of 1 1/6/2020 4:35:53AM